








### Online Training on Blended Learning

Organized by Central Institute of Educational Technology, NCERT, New Delhi





Prof. Jayashree Shinde
Head,
Department of Educational Technology,
SNDT Women's University, Mumbai
jshinde@det.sndt.ac.in



🔼 YouTube <sup>™</sup>


Search



Blend in Blended Learning by Dr. Jayashree Shinde

https://youtu.be/ yfRtCu9jEU

Blend
is
Beautiful!



Meaningful
Blend
is
More
Beautiful!



### Meaningful Blend

of

Teaching-Learning
Experiences



### Meaningful Blend

needs..

Thoughtful Design



needs

Planned designs...

needs

Planned designs...

Learning Design
Instructional Design





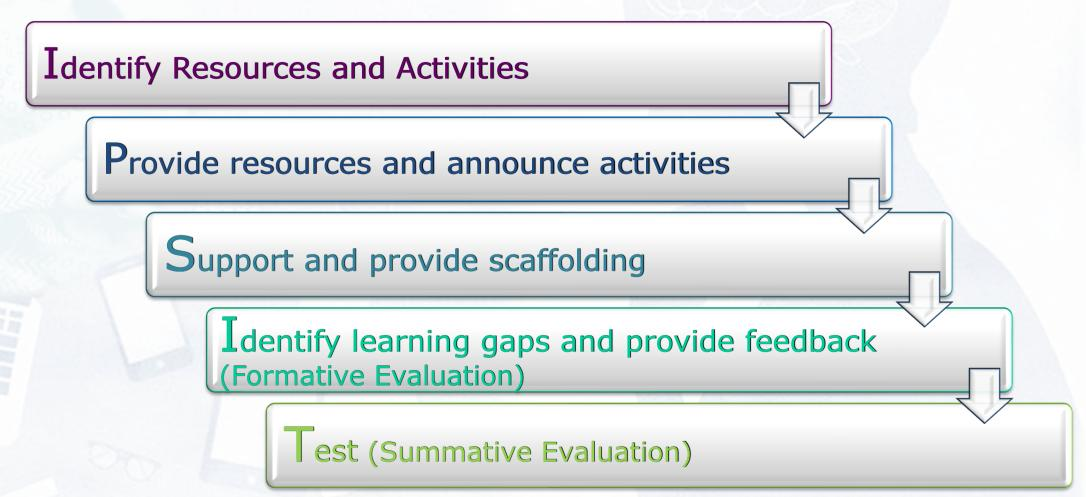
needs

Planned designs...



#### IPSIT: Indian Framework for BL

Review Learning Outcomes and decide mode of teaching-learning...







**Resources** 

**Activities** 

**Resources** 

**Activities** 

**Resources** 

**Activities** 

**Online** 

**Offline** 

**Flexi** 

Online and/or Offline





Reading/Viewing Learning resources

**Interactive Material** 

User-generated material

(User = Learner)

Resources

**Activities** 

Individualized learning

Group learning with the material

Individual Learner's Active interaction Group interaction with the material

Collaborative Platforms for large groups Through
Cooperative
Learning
Strategies

Reading/Viewing Learning resources

**Interactive Material** 

User-generated material

(User = Learner)

Resources

**Activities** 

# Identify Resources [] P S I T

Visuals

Diagrams

Conceptmap/ Mind-map Article/ Journal/ Paper

Book

Community person

Community place

Case study

**Exhibition** 

Game

Poster

Cartoonstrip

TED

Webpages

**PDF** 

eBook

Blog

Infographic

**Podcast** 

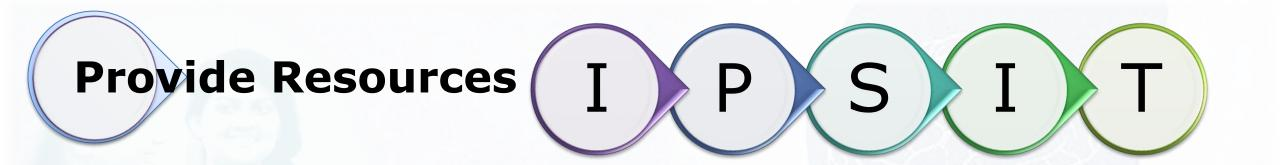
Video

Interactive Video

Animation

Simulation

**OERs** 



Classroom Walls

Hard copies

Physical kits

Corridors

Library

Community

Digital Walls

Digital Platforms/ ICT Tools

Projection

Mobile Groups Low-cost devices


Institutional Intranet

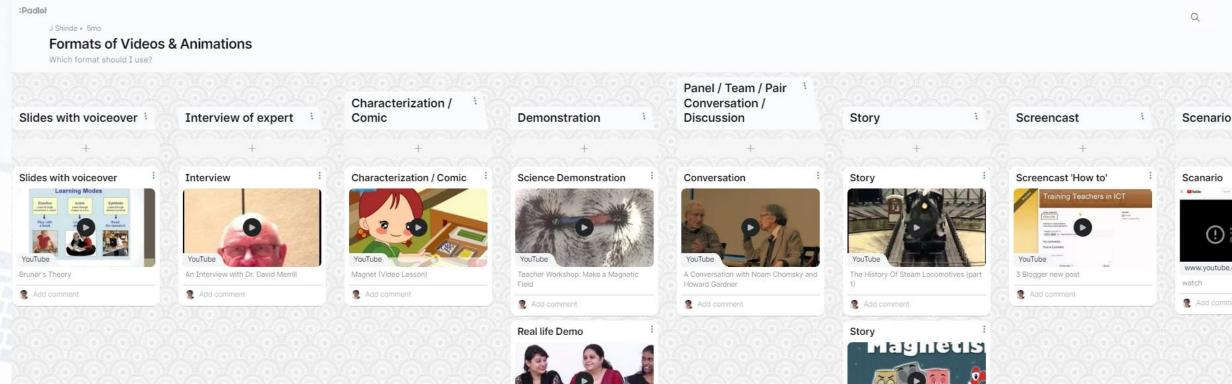
Institutional Network Social Network Collaboration tool

Learning Management System

MOOC Platform

Digital Portal





https://padlet.com/jshinde/formats-of-videos-animations-2r82qertwtrf

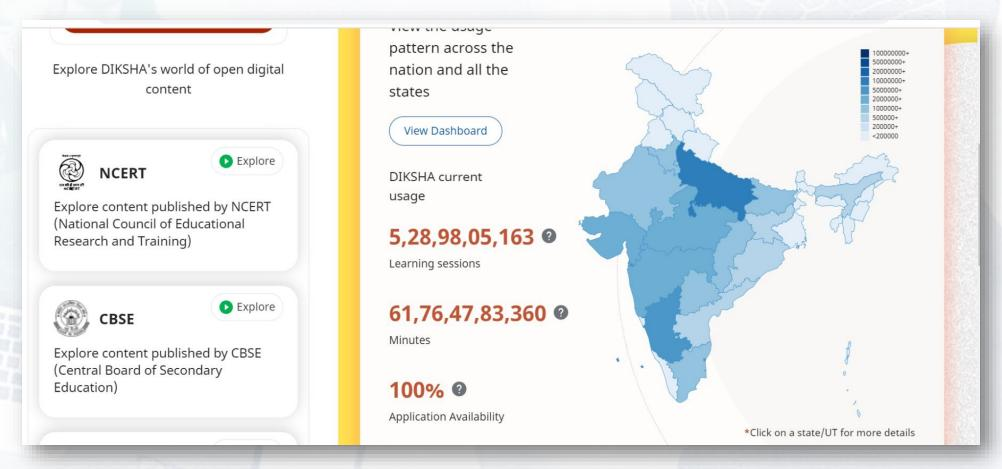
Magnetism | #aumsum #kids #science

#education #children

Demo for Brainstorming Strategy by Dr.

Jayashree Shinde

# Provide Resources [] P S I T



https://www.diksha.gov.in/





Individualized activities

Whole Group with Facilitator

**Pair** 

**Small groups** 

Resources

**Activities** 

### Identify & Provide Activities



Discussion

Query-solving

Group-work

Collaboration (e.g. Concept-Mapping, Blogging)

Co-creation

Cooperative Learning Strategies

Experiment/ Simulation

Game

**Exploration** 

Field-work

Survey

Community engagement

Simulation

Problem-Solving

Makerspaces

## Support & Scaffolding



teacher

facilitator



### Identify gaps & provide feedback

I P S I T

diagnostic tests

presentations

quizzes

gamification

assignments

assessment activities

creative products

contribution in activities

Continuous Comprehensive Evaluation

## Test Summative Evaluation



Semesterend exam Open book exam

Practical exam

Viva voce

Major Products

Report

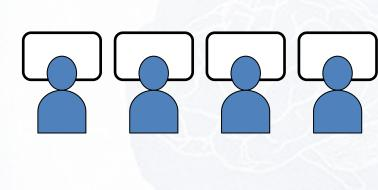
Dissertation

Portfolio


### Meaningful Blend


of

In-Class & Out-of-Class
Online & Offline
Experiences





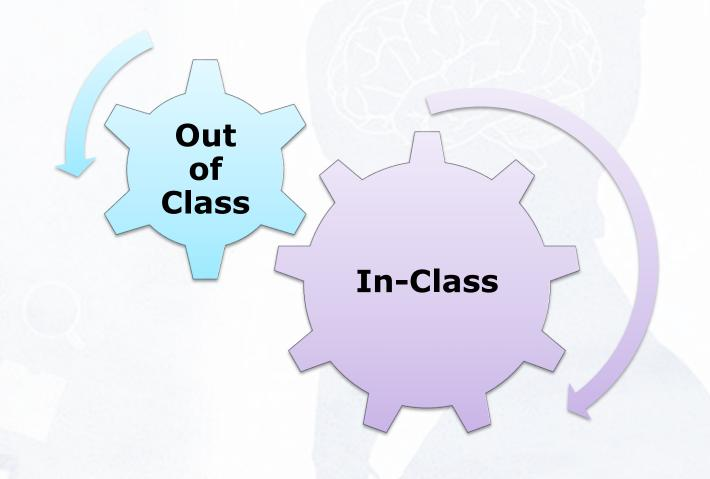




### Meaningful Blend

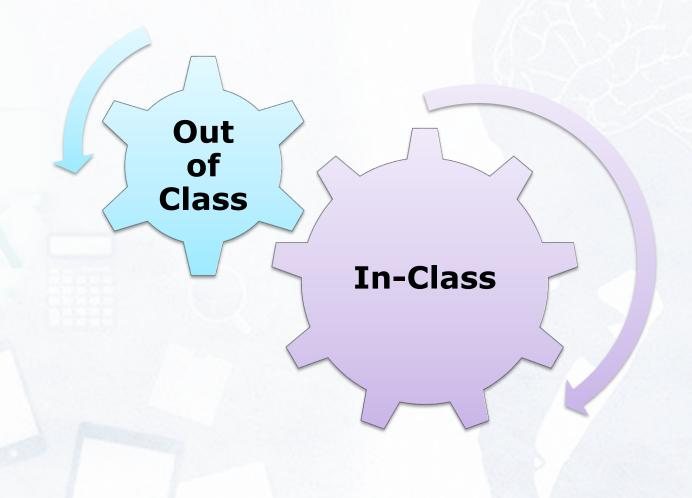
of

Pedagogy & Technology



in planning...

### Designing Blended Learning Sessions



2,3-	0 1.1,	15-Jan	ePGP Module 14 PDF File	The learners will share their	Facilitate discussion	Online	00:30
1.2,	0 1.2		ePGP Module 15 PDF File	concept maps on the discussion	on the timeline and	Moodle	
1.3				forum. They will discuss their	types by intervening		
				concept maps and ask doubts.	when necessary, and		
					also answer learners'		
					queries.		
Module	e 2 : Basi	ic Elemen	ts of Mughal Architecture	2			
4- 2.1	0 2.1	17-Jan	Archaeological Survey	Given the visual resources, each	Divide the entire class	Classroom	01:00
			of India website	home group will identify the	into 5 groups of 3		
			www.asi.nic.in Picture	elements in online synchronous	learners each. This is		
			Gallery:	mode. They will post their	the home group		
			<u>FatehpurSikri</u> , Agra	identified list on a discussion	required for the		
			Fort, <u>Humayun's</u>	forum.	Jigsaw strategy to be		
			Tomb, <u>TajMahal</u>		employed later.		
			<ul> <li>NROER Image</li> </ul>				
			Repository:				
			Red Fort				
			https://nroer.gov.in/5				
			5ab34ff81fccb4f1d806				
			025/searchresults/?se				
			arch_text=red+fort#r				
			<u>esults</u>				
5,6,7	0 2.2	18 Jan-	Self-Explored	Jigsaw Strategy Part 1:	Assign one element to	Online	02:00
- 2.2,		21 Jan	Resources	The learners divide into 3	each person in the	Google	
2.3,			Common resources for	Master Groups corresponding to	home group according	Docs	
2.4			all elements:	the 3 elements identified	to their roll numbers.		

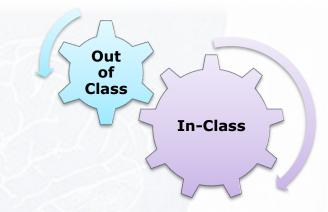
**Course Topic:** 

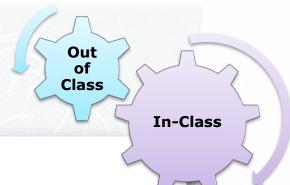
Size per batch:

**Total Duration:** 

**Learning Outcomes (LO):** 

• Learner will be able to...





#### **Course Structure**

(PI keep rows as per your need... not mandatory to have 3 Modules ... may add or delete modules and sub-modules as per requirement)

		Modules and sub-topics	Hours	Weightage (%)
		Module 1:		
1	1.1			
2	1.2			
3	1.3			
		Module 2:		
4	2.1			
5	2.2			
		Module 3:		



**In-Class** 

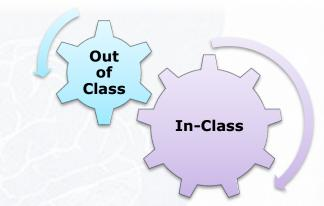
\* Copyrighted with permission (CP),\_\_\_

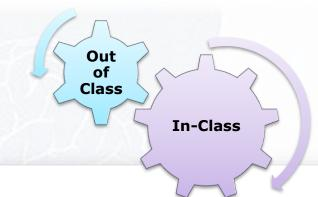
\* Instructor Made: (IM)

\* Discussion Forum: (DF)

Sr. No. of Module	Number of related LO	Week/Dates	Out-of-class Mode		ICT Tool/ Platform/ LMS
			Resources (Digital/Non- digital) Books/ articles/ pdf/ URL/ OER*/ CP*/ IM*)	*Activity (Field work/ project/ collaboration on DF* etc./ Creative products, etc.)	
1.1					

In-cla	Duration in Min.	
Resources  (digital/non- digital resources to be provided in the class for group- work)	*Activity (CLS group- work/ instructor-led methods such as lecturettes, demo/ Concept- mapping/ Quiz/ Games, etc.	





\* Copyrighted with permission (CP),....

\* Instructor Made: (IM)

\* Discussion Forum: (DF)

Sr. No. of Module	Number of related LO	Week/Dates	Out-of-class Mode		ICT Tool/ Platform/ LMS	form/		Duration in Min.
			Resources (Digital/Non- digital) Books/ articles/ pdf/ URL/ OER*/ CP*/ IM*)	*Activity (Field work/ project/ collaboration on DF* etc./ Creative products, etc.)		Resources  (digital/non- digital resources to be provided in the class for group- work)	*Activity (CLS group- work/ instructor-led methods such as lecturettes, demo/ Concept- mapping/ Quiz/ Games, etc.	
1.1						,		
1.2								









#### **Online Training on Blended Learning**

Organized by Central Institute of Educational Technology, NCERT, New Delhi

### Designing Blended Learning

Queries ???



**Prof. Jayashree Shinde** Head, **Department of Educational Technology, SNDT Women's University, Mumbai** jshinde@det.sndt.ac.in